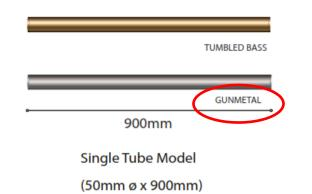
The last bastion of privacy, a space of peace and tranquillity, your Bathroom Enjoy the look and feel of our European Bathroom fittings and fixtures. Designed and made to the highest International and Australian standards.



# HYDROTHERM BESPOKE TUBE - SERIES TOWEL RAIL



\* Hydrotherm Tube Series Heated Towel Rails can be hung either vertically or horizontally

Heating element easily replaced

radiation.

Tube rail possess unique ability to be mounted Vertically or Horizontally, single or multiple

Ensures ultimate thermal conductivity and

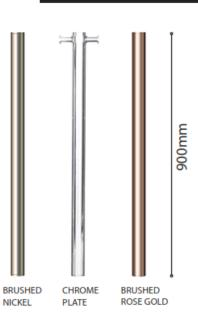
100% Australian owned and manufactured

FEATURES Replaceable Element

Space Versatility

Copper Tube

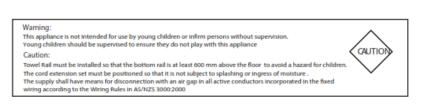
Local Product



Triple Combination Tubes with Robe Hook

(50mm ø x 900mm)

	SPECIFICATIONS	
	SPECIFICATIONS	
	Model	Electric / Non - Electric
	Materials	Made entirely from Copper Tube with Brass Fittings
	Element	Low wattage, replaceable water element
	Power Cable	Through wall bracket - Left or Right Side - Bottom Only
	Safety rating	IPX5 (allows for installation in zone 1 & 2 of bathroom)
	Finish	Rose Gold, Gunmetal, Brushed Nickel, Tumbed Brass
	Standards	AS/NZ5:3350



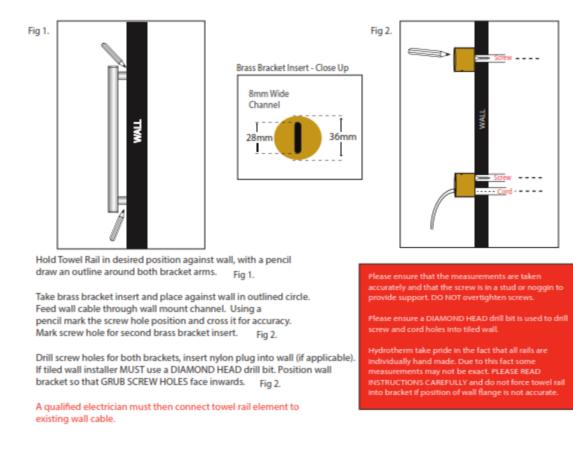
Manufactured by Hydrotherm Australia, 96 Commercial Drive Thomastown Vi toria 3074 Tel:+61 3 9464 4622 Fax:+61 3 9464 4722 Web:www.hydrotherm.com.au Email:info@hydrotherm.com.au SYDNEY Woollahra 163 Edgecliff Road

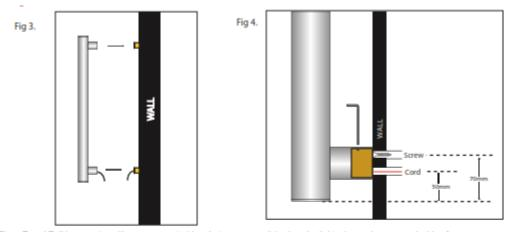
Woollahra NSW 2025 T 02 9386 9809

Crows Nest 113A Barcoo Street Chatswood NSW 2067 T 02 9882 2044

> MELBOURNE Richmond 229 Swan Street Richmond VIC 3121 T 03 9428 9996

As part of ACS commitment to quality products. Information provided in this data sheet is representative of the actual product available at the time of printing. Due to our commitment to continuous product design and development, the designs and specifications depicted are subject to change without notice. Please confirm all particulars with your ACS sales consultant prior to purchase. Each product is covered by a limited warranty. Please see un verbiste for full terms and conditions. This drawing remains the property of ACS and should not be copied or distributed without ACS consent. © 2010 All Dimensions are approximate in mm and are not to scale.





Place Towel Rail in correct position over mounted brackets, secure unit in place by tightening grub screw on inside of each bracket arm with Alan key provided. Fig 3. and Fig 4.

> DO NOT OVERTIGHTEN SCREW - LEAVE SLIGHT ADJUSTMENT OF THE FLANGE (SLACK) TO ENABLE MOVEMENT WHEN THE TOWEL RAIL IS POSITIONED.

Hydrotherm will not accept responsibility for incorrectly installed brackets. Please read instructions carefully.



TOWEL RAILS MUST ALWAYS BE INSTALLED WITH THE ELECTRIC ELEMENT POSITIONED AT THE BOTTOM OF THE UNIT FOR CORRECT HEAT TRANSFER



# REPLACING ELEMENT

Replacing an old element is a very simple process. All electrical wiring must be carried out by a licensed electrician.

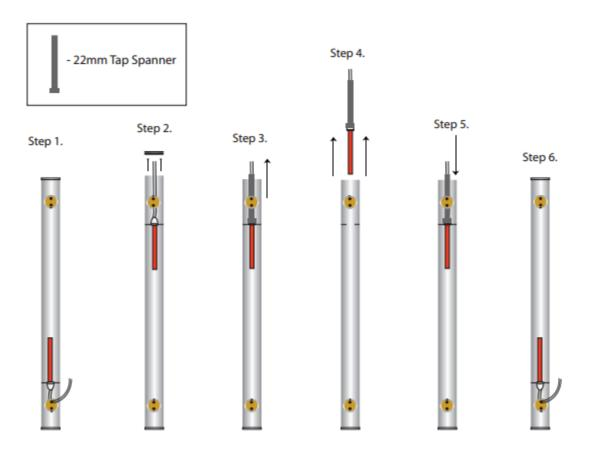
## There are Six Basic Steps:

- 1. You will need to obtain a 22mm tap spanner. Remove towel rail from brackets (if already installed).
- 2. On the side with the element cable remove push-on cap, and pull element cable through end.
- 3. Feed cable through spanner until you reach element hex nut.
- 4. Loosen element with spanner and remove.
- 5. Insert new element and screw in place with spanner until tight.

6. Feed element cable back through bracket hole, and refit push-on cap. Towel Rail is now ready be re-installed.

### Please note:

Hydrotherm advise that the unit be removed from the wall and turned upside down to ensure that water does not spill. Ensure element always remains at bottom of Towel Rail if being installed vertically.





Hydrotherm recommends that all hard-wired heated towel rails be connected to a light switch or timer.

Connecting hard-wired heated towel rails to a light switch or timer will prolong the life of the electric element and reduce energy consumption.

Hydrotherm recommend the brand HPM and the model XLP770TRT, this particular unit is designed specifically for heated towel rails that is incorprated into a light swithc panel.



At Hydrotherm we pride ourselves on the highest quality standards of design and manufacturing.

All Hydrotherm products come with a 10 year manufactures warranty on the construction and finish of our towel rails.

All electric heating elements are also covered by a 3 year manufactures warranty.



Construction & Finish Manufacturers Warranty



year

Electric Element Manufacturers Warranty

100% Australian Made and Owned

#### CARE DETAILS

This bathroom product should not be cleaned with abrasive materials eg. steel wool/scourers. Do not use any corrosive or abrasive cleaning agents containing acids or scouring agents. Bleaches can also discolour products and therefore should not be used. Damage caused by any improper treatment is not covered by the product warranty.

Decisience: Products in this specification manual must by regulation be installed by licensed and registered trade people. The manufactured/stationar reserves the light to vary specifications or delates models from their tange without prior notification. Dimensions are nominal measurements only. Dimensions and servouts listed are conect at time of publication however the manufacturer/distributor takes no responsibility for printing ensors.