The last bastion of privacy, a space of peace and tranquillity, your Bathroom Enjoy the look and feel of our European Bathroom fittings and fixtures. Designed and made to the highest International and Australian standards.



BOTTLE TRAP ROUND

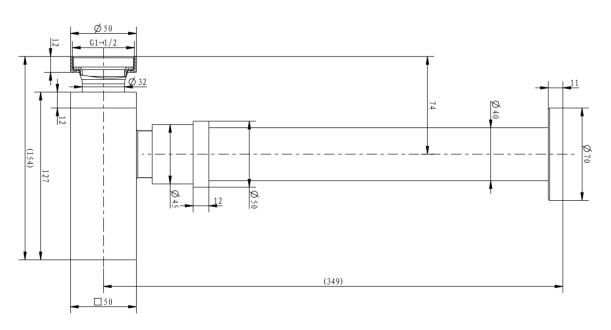
Code: 37 60 2733 Fits 32mm & 40mm outlets Polished Finish



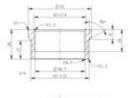
Chatswood Unit 36/28 Barcoo Street Chatswood NSW 2067 T 02 9882 2044

> MELBOURNE Richmond 229 Swan Street Richmond VIC 3121 T 03 9428 9996





40mm to 32mm Reducer



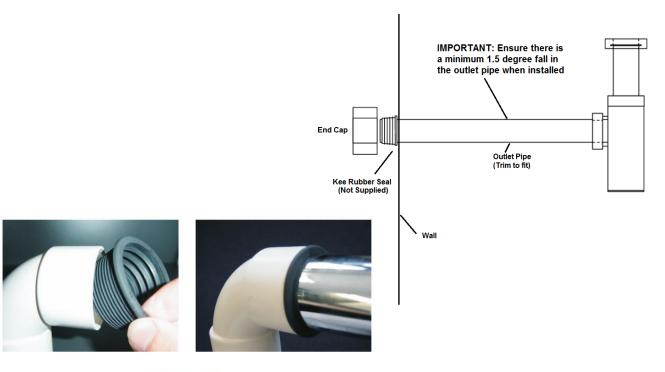






BOTTLE TRAP

Installation Instructions



Kee Rubber Seal (Not Supplied)

INSTALLATION GUIDE

- 1) Pre-assemble Bottle Trap to basin, confirming all dimensions.
- 2) Trim chrome/ABS Ø40mm horizontal waste pipe to required length
- 3) Disassemble, fit rubber seal over outlet pipe and fit into 40mm DWV female socket (Not supplied)
- 4) Solvent glue the horizontal pipe into place
- 5) Ensuring the correct end is inserted into the wall socket (DWV female socket, not supplied).
- 6) Re-assemble, test for water tight connection.
- 7) Lubricate all internal O-Rings using silicon based grease if Required.

NOTE

The plastic tube located on the inside of the bottle trap must not be cut, It is needed to maintain the water seal. Removing or cutting it will void the warranty.

KFY

A) Kee Rubber Seal Ø40mm DWV PVC fitting behind wall (not supplied)



Kee Rubber Seal (Not Supplied)

- B) Wall
- C) Flange cover
- D) Ø40mm Chrome pipe